PARAILERS TRAILERS



THE ABSOLUTE BEST CURB EQUIPMENT



TABLE OF CONTENTS

CURB MACHINES	PAGE
Hornet EP Landscape / Commercial	3
Spitfire EPC Commercial / Large Projects	5
Hustler 4WD Power Barrow	7
Viper HD Curb Trencher	9
Titan Pro Concrete Mixer	11
PRO TRAILERS	-
21' Super Duty Curb Trailer	15
18' Heavy Duty Curb Trailer	16
18' Standard Curb Trailer	17
Trailer Features	18
TECHNOLOGY	
The Difference / Elliptical Drive	21

Questions. 800.314.9984



HORNET EP

WORLD'S MOST POPULAR

The Lil' Bubba® *Hornet EP* Curb Machine creates continuous decorative concrete borders and walkways allowing the user to follow any existing landscape bed design, placing borders as close as two inches to a stationary object while making tight turns. The patented *Elliptical Plunger Drive* eliminates concrete bridging and creates a consistent flow, scoring the concrete to prevent "flat spots" and "weak areas."



Kohler Command Pro CH245 / 4.5 HP

Weight: 198 lbs

Wheels: Steel w/ FLAT-FREE Tires

Agitator: Elliptical Action

Drive: 5" Exclusive Plunger Drive

Brakes: Incline Ratchet
3 Year Kohler Warranty
Anti-Bridging Agitator
Up To 24" Walkways

Quick-Switch mold change

Includes Our Exclusive
Owner's Loyalty Club Membership!



\$8,850





ELIMINATE THE STING!

Experience the *simplicity* of the Hornet EP curb machine.

Designed industry professionals, the Lil' Bubba Hornet delivers exceptional performance.

And you can switch molds on the fly.



SPITFIRE

MASTER OF LARGE CURBS

The Lil' Bubba® Spitfire EPc is designed to make quick work of larger curb shapes and is the perfect solution for parking lots, wheel blocks and any commercial curb installations feeding from a concrete truck. While not a substitute for the Hornet EP, the Spitfire EPc allows the curbing contractor to expand into the commercial curb market.

With the "EPC Mold Adapter" this machine will run the standard EP molds, including the 24" walkways.



Kohler Command Pro CH255 / 5.5 HP

Weight: 280 lbs

Wheels: Steel w/ FLAT-FREE Tires

Agitator: Elliptical Action

Drive: 9" Exclusive Plunger Drive

Brakes: Hand-Brake 3 Year Kohler Warrantv Anti-Bridging Agitator

Up To 36" Walkways (optional)

Quick-Switch mold changes up to 12" W x 14" H

Includes Our Exclusive Owner's Loyalty Club Membership!



\$9,985





BIGGER. BOLDER. BADDER.

Experience the *performance* of the Spitfire EPc curb machine.

Designed by industry professionals, the Lil' Bubba Spitfire delivers exceptional performance. *And you can switch molds on the fly.*



HUSTLER 4WD NO PUSHING. NO LIFTING.

The Lil' Bubba® *Hustler 4WD* Power Barrow is the ultimate motorized workhorse and the fastest and easiest way to carry concrete from the mixer to the Lil' Bubba® Curb Machine. The Hustler negotiates inclines and rough terrain with ease and it can be used to quickly deliver mulch or rock on the worksite with its full-tilt dumping hopper - *like having another worker, but better.*



Honda GX160 Eco Series / 5HP

Weight: 203 lbs

Wheels: Steel w/ Pneumatic Tires

Drive: 4WD Chain - 4 Speed w/Reverse

Capacity: 550 lbs / 6 Cu. Ft.

Brakes: Disc

3 Year Honda Warranty HD Steel Construction Sturdy Dumping Hopper

Optional Snow Plow blade attachment available

Ask about our new electric SMART SERIES



\$3,995





NO SHOVEL. NO WORRIES.

The Lil' Bubba® *Viper HD* is the preferred machine for fast and easy curb preparation. Equipped with the 9" wide curbing rotor, it quickly cuts up to a 4" deep by 9" wide trench in the hardest clays. The steerable wheels make fancy curves and tree rings easy. The debris removed is placed neatly on the flowerbed side of the trench and can be raked back behind the curb after the install for the fastest preparation possible.



Kohler Command Pro Series / 5.5HP

Weight: 170 lbs

Wheels: Steel w/ Pneumatic Tires

Blade: 9" Tungsten Carbide

Drive: Double Belt and Pulley System

Trenching: Up To 30 ft. Per Min.

3 Year Kohler Warranty Safety "Deadman" Clutch Steerable Front Wheels

Optional Rotor, Irrigation, Stump Grinder Available



\$4,475



TITAN PRO MIXER PATENTED PADDLE DESIGN

The *Titan Pro* is an innovative "easy clean" concrete mixer that utilizes patented high-strength steel paddle arms with rubber blades to provide an even, uniform mix. These mixers have proven to be the perfect solution for quickly and consistently mixing CurbColor pigments into a *zero-slump* curb mix delivering consistant results.



Kohler Command Pro / 8HP

Weight: 605 lbs

Wheels: Steel w/ Pneumatic Tires

Blade: Patented Paddle Arms
Gears: Bull Gear + Pinion Drive

Capacity: Symmetrical Drum w/ 4 cu. ft. curb mix

3 Year Honda Warranty Durable Steel Construction

Optional "Quick-Clean" *Poly Drum available

Optional towing bar or trailer mounted



\$5,265

*Poly Upgrade: \$400



PREPARATION IS EVERYTHING

Experience the smoothness of the Titan Pro. Better curb comes from better mixing.



PRO-TRAILERS DESIGNED FOR CURBING

The Lil Bubba® trailers are engineered for perfect weight distribution and built specifically for the demands of landscape curbing. Balance is critical in towing sand, cement, equipment and accessories from job to job over the years.





EXCUSES 1

DESIGNED FOR CURBING

It's your business, your income, your money behind your truck...

don't risk it all on a street trailer to save a few bucks.

Lil' Bubba® means quality, period.



SUPER DUTY

21' PRO CURB TRAILER

Designed by industry professionals for unsurpassed productivity when paired with the Award Winning Lil' Bubba® Hornet EP. This Super Duty Pro 21' curb-specific design offers perfect balance.



| Length: 21' 3"

Width: 7' 8"

| GVWR: 15,400 lbs

| ZeroRust Aluminum Storage

| Sand Capacity: 4 yards

Curb Yield: Up to 600 feet

| Multi-position aluminum ramp

| Low deck height

Perfect for the optional full-wrap ad package!



\$19,375
BASE MODEL WITHOUT ACCESORIES



HEAVY DUTY

18' CURB TRAILER

Our industry proven, curb-specific 18' trailer is built tough with a steel frame and enclosed, lockable area for equipment storage.

Manufactured with zero rusting aluminum, this trailer is a workhorse.



Overall Length: 18' 2"

Overall Width: 7' 8"

| GVWR: 11,600 lbs

| ZeroRust Aluminum Storage

| Sand Capacity: 2.5 yards

Curb Yield: Up to 450 feet

Low deck height

| Multi-position aluminum ramp

Perfect for the *optional full-wrap* ad package seen below!



\$17,975

BASE MODEL WITHOUT ACCESORIES









LiL' Bubba® is the one-stop shop for curb professionals.

Need something?

Visit LiLBubbaCurb.com



THE DIFFERENCE NOT ALL MACHINES ARE EQUAL!

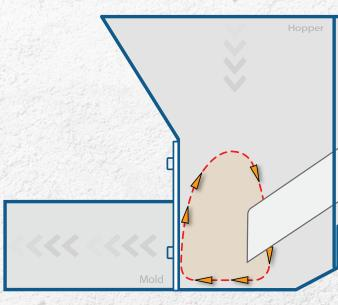


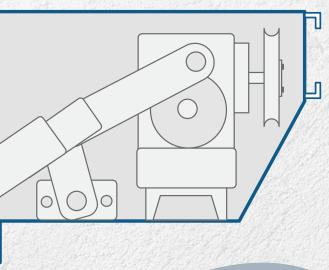












WHAT IS ANTI-BRIDGING?




It's litterally the difference between a curb job and a professional decorative curb system. Save time and money and learn more about the industry's only patented drive - the Elliptical Plunger. It makes an incredible difference in concrete longevity!









1952 Saturn Blvd. Orlando, FL 32837 800.314.9984 • Info@LilBubbaCurb.com

LilBubbaCurb.com Facebook.com/LilBubbaCurbMachines

